Art sheets

We love inspiring creativity in kids. Parents, here are a few things to consider when helping your young artist create their final masterpiece:

Only use crayons.

Choose a <u>drawing sheet</u> or a <u>coloring sheet</u>.

- If your child chooses a coloring sheet:
 - Suggest they go over the lines with a crayon before coloring inside the lines.
 - When coloring, encourage them to add details or use multiple colors.
- If your child chooses a <u>drawing sheet</u>:
 - Check out the <u>list of ideas</u> on pages 2-3.
 - Be sure their drawing is original (no cartoon characters, superheroes, sports teams, logos, etc.).
 - Be sure your child draws just one item (car, butterfly, flower, etc.) inside the box.

Leave the background white and use at least two different crayon colors.

Colorings and drawings must be your child's original artwork and should not contain any logos, characters, sports teams, or other materials that may infringe upon the rights of others or be considered negative content.

Your child's coloring or drawing may not include any words, phrases, names or other text.

Do not include your child's name, initials, age or any other identifying information inside the box on the art sheet.

When your young artist is done:

- Scan or take a well-lit picture of their drawing sheet or coloring sheet.
- Complete the <u>online submission form</u> where you will upload your young artist's drawing sheet or coloring sheet as part of your submission.

We're excited to see what your young artist creates.





Airplane



Backpack



Barn



Baseball glove



Basketball



Bee



Bike



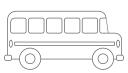
Bird



Book



Bus



Butterfly



Cake



Car



Cat



Cow



Crayons



Cup





Dog

Duck



Elephant



Fish



Flower





Frog **Football**



Fruit



Giraffe



Guitar



Heart



Horse



House







Icedream™



Ladybug



Lamp



Lion



Mailbox



Owl



Pencils




Penguin



Phone



Pig



Plant



Popcorn



Rabbit



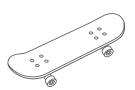
Robot



Shoe



Skateboard



Soccer ball



Socks



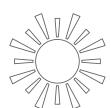
Squirrel



Stop light



Sun



Swing



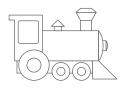
Teddy bear



Toothbrush



Train



Tree



Truck



T۱



Umbrella



Video game controller








Drawing sheet

(id's name:	Age:
sing crayons only, draw one thing in the square and le	eave the background white



Using crayons only, finish drawing and coloring the airplane (Start by drawing on top of the lines)

Kid's name:





Kid's name:	Age:
itid 5 flaffic.	Age.

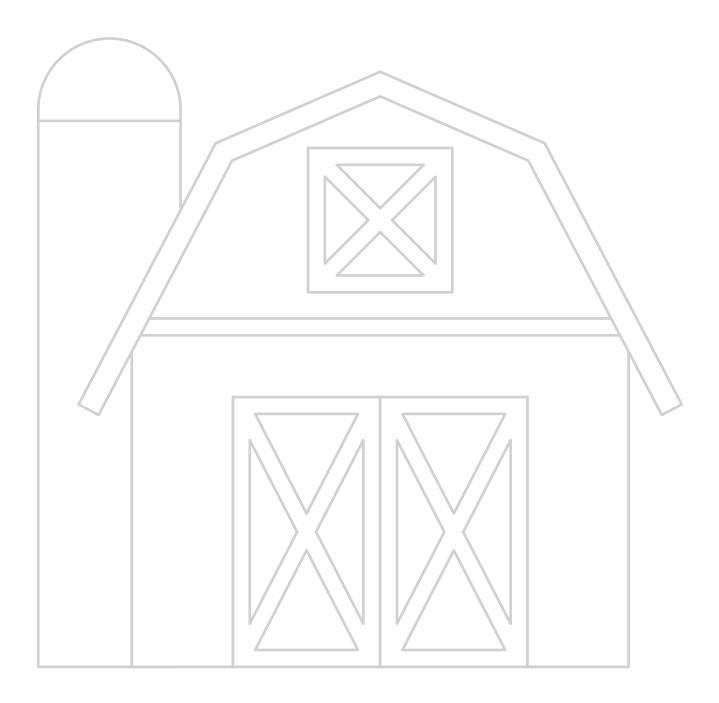
Using crayons only, finish drawing and coloring the backpack (Start by drawing on top of the lines)





Kid's name:	Age:
-------------	------

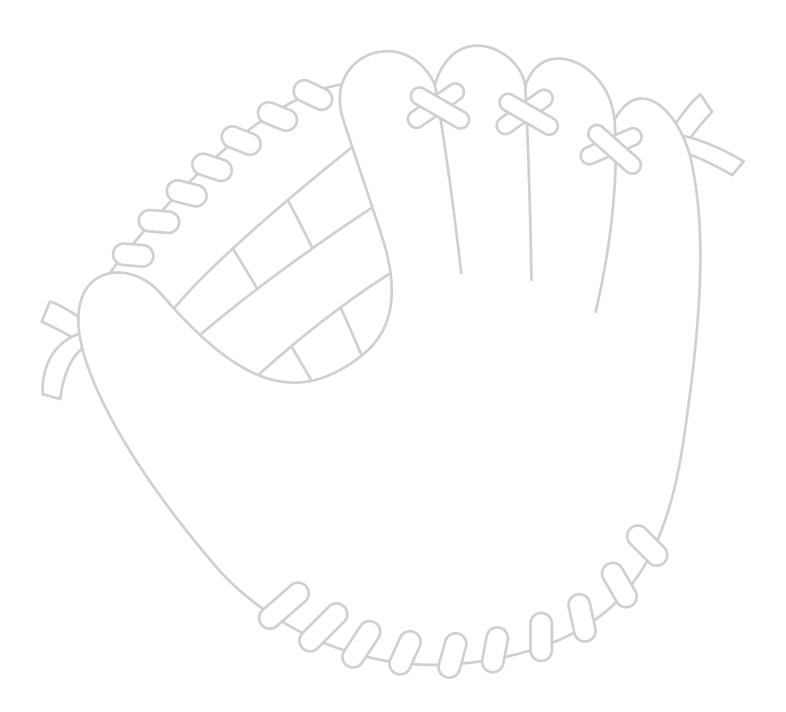
Using crayons only, finish drawing and coloring the barn (Start by drawing on top of the lines)





Kid's name:	Age:
-------------	------

Using crayons only, finish drawing and coloring the baseball glove (Start by drawing on top of the lines)





Kid's name:	Age:	

Using crayons only, finish drawing and coloring the basketball (Start by drawing on top of the lines)





Kid's name:	Age:
Mus manie.	Ago.


Using crayons only, finish drawing and coloring the bee (Start by drawing on top of the lines)





Kid's name:	Age:


Using crayons only, finish drawing and coloring the bike (Start by drawing on top of the lines)





Kid's name:	Age:
NIU 3 Haille.	Age.


Using crayons only, finish drawing and coloring the bird (Start by drawing on top of the lines)





Kid's name:	Age:
-------------	------


Using crayons only, finish drawing and coloring the book (Start by drawing on top of the lines)





Kid's name:	\\ ao.
Niu s name:	Age:


Using crayons only, finish drawing and coloring the bus (Start by drawing on top of the lines)





Kid's name:	Age:	

Using crayons only, finish drawing and coloring the butterfly (Start by drawing on top of the lines)





Kid's name:	Age:
-------------	------


Using crayons only, finish drawing and coloring the cake (Start by drawing on top of the lines)





Kid's name:	Δαρ·
Niu s name:	Age:


Using crayons only, finish drawing and coloring the car (Start by drawing on top of the lines)





Vidla sa su a s	Age
Kid's name:	Age:


Using crayons only, finish drawing and coloring the cat (Start by drawing on top of the lines)





Kid's name:	Δαρ·
Niu s name:	Age:

Using crayons only, finish drawing and coloring the cow (Start by drawing on top of the lines)







Kid's name: Age	
Using crayons only, finish drawing and coloring the crayons (Start by drawing on top of the lines)	
	Y



Kid's name:	Age:
itia o fiarito.	A Sport

Using crayons only, finish drawing and coloring the cup (Start by drawing on top of the lines)





Kid's name:	Age:


Using crayons only, finish drawing and coloring the dog (Start by drawing on top of the lines)





Kid's name:	Age:


Using crayons only, finish drawing and coloring the duck (Start by drawing on top of the lines)





Kid's name:	Age:	
Kius name	Age	


Using crayons only, finish drawing and coloring the elephant (Start by drawing on top of the lines)





Kid's name:	Age:
Kid 5 fidifie.	Age.


Using crayons only, finish drawing and coloring the fish (Start by drawing on top of the lines)





Kid's name:	Age:


Using crayons only, finish drawing and coloring the flower (Start by drawing on top of the lines)





Kid's name:	Age:
Marie.	


Using crayons only, finish drawing and coloring the football (Start by drawing on top of the lines)





Kid's name:	Age:
-------------	------


Using crayons only, finish drawing and coloring the frog (Start by drawing on top of the lines)





Kid's name:	lge:	
	 -D	


Using crayons only, finish drawing and coloring the fruit (Start by drawing on top of the lines)





Kid's name:	Age:
-------------	------

Using crayons only, finish drawing and coloring the giraffe (Start by drawing on top of the lines)





Kid's name:	Age:
-------------	------


Using crayons only, finish drawing and coloring the guitar (Start by drawing on top of the lines)





Kid's name:	Age:	


Using crayons only, finish drawing and coloring the heart (Start by drawing on top of the lines)





Kid's name:	Age:
Nu s name:	Age:

Using crayons only, finish drawing and coloring the horse (Start by drawing on top of the lines)





Kid's name:	Age:
Using crayons only, finish drawing and coloring the house (Start by drawing on top of the lines)	



Kid's name:	Age:	
Kius name	Age	


Using crayons only, finish drawing and coloring the Icedream™ (Start by drawing on top of the lines)





Kid's name:	Age:	
Kius name	Age	


Using crayons only, finish drawing and coloring the ladybug (Start by drawing on top of the lines)





Kid's name:	Age:	

Using crayons only, finish drawing and coloring the lamp (Start by drawing on top of the lines)





Kid's name:	Age:
-------------	------

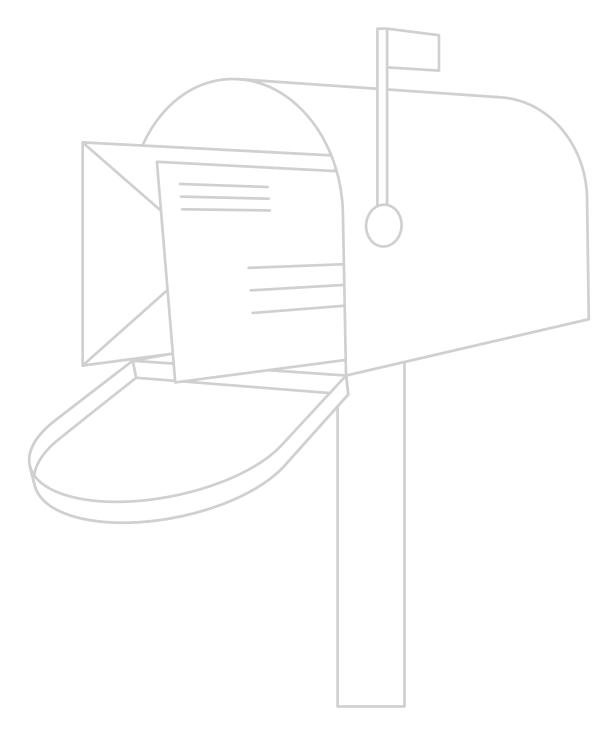
Using crayons only, finish drawing and coloring the lion (Start by drawing on top of the lines)





Kid's name:	Age:	


Using crayons only, finish drawing and coloring the mailbox (Start by drawing on top of the lines)





Kid's name:	Age:
-------------	------

Using crayons only, finish drawing and coloring the owl (Start by drawing on top of the lines)





Kid's name:	Age:
Using crayons only, finish drawing and coloring the p	pencils
16///	
M36W	

Kid's name:	Age:
Ma 5 Harric.	Ago.

Using crayons only, finish drawing and coloring the penguin (Start by drawing on top of the lines)





Kid's name:	Age:
NIU 3 Halle.	Age.


Using crayons only, finish drawing and coloring the phone (Start by drawing on top of the lines)





Kid's name:	Δαρ·
Niu s name:	Age:


Using crayons only, finish drawing and coloring the pig (Start by drawing on top of the lines)





Kid's name:	Age:
Mus manie.	Ago.


Using crayons only, finish drawing and coloring the plant (Start by drawing on top of the lines)





Kid's name:	Age:
-------------	------

Using crayons only, finish drawing and coloring the popcorn (Start by drawing on top of the lines)






Kid's name:	Age:
-------------	------

Using crayons only, finish drawing and coloring the rabbit (Start by drawing on top of the lines)



Kid's name:	Age:
-------------	------

Using crayons only, finish drawing and coloring the robot (Start by drawing on top of the lines)





Kid's name:	Age:
-------------	------


Using crayons only, finish drawing and coloring the shoe (Start by drawing on top of the lines)





Kid's name:	Age:

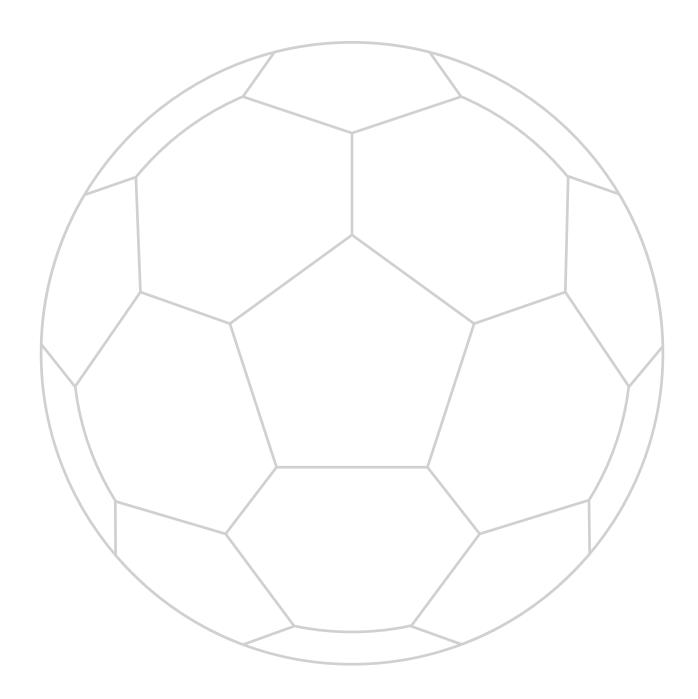
Using crayons only, finish drawing and coloring the skateboard (Start by drawing on top of the lines)





Kid's name:	Age:
-------------	------

Using crayons only, finish drawing and coloring the soccer ball (Start by drawing on top of the lines)





Kid's name:	Age:	

Using crayons only, finish drawing and coloring the socks (Start by drawing on top of the lines)





Kid's name:	Age:
Mus manie.	Ago.

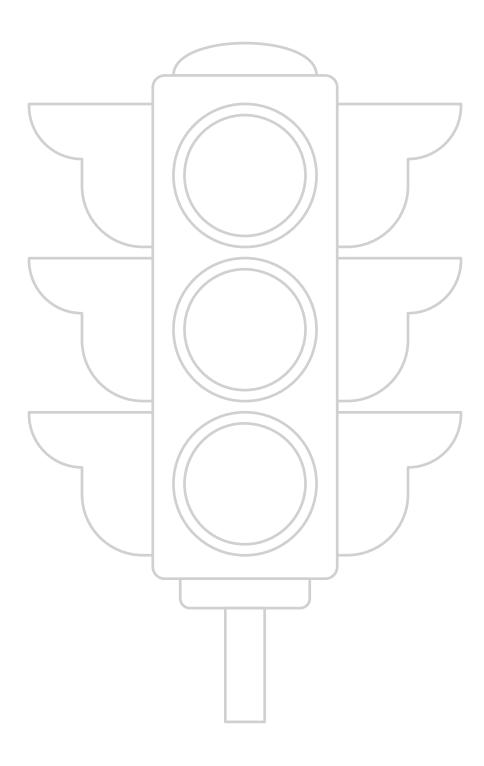
Using crayons only, finish drawing and coloring the squirrel (Start by drawing on top of the lines)





Kid's name:	√ge:
-------------	------


Using crayons only, finish drawing and coloring the stop light (Start by drawing on top of the lines)





Kid's name:	Age:
-------------	------

Using crayons only, finish drawing and coloring the sun (Start by drawing on top of the lines)





Kid's name:	Age:
-------------	------

Using crayons only, finish drawing and coloring the swing (Start by drawing on top of the lines)





Kid's name:	Age:
-------------	------


Using crayons only, finish drawing and coloring the teddy bear (Start by drawing on top of the lines)





Kid's name:	Age:
-------------	------


Using crayons only, finish drawing and coloring the toothbrush (Start by drawing on top of the lines)





Kid's name:	Age:
-------------	------


Using crayons only, finish drawing and coloring the train (Start by drawing on top of the lines)





Kid's name:	Age:
Mus manie.	Ago.


Using crayons only, finish drawing and coloring the tree (Start by drawing on top of the lines)





Kid's name:	Age:
-------------	------


Using crayons only, finish drawing and coloring the truck (Start by drawing on top of the lines)





Kid's name:	Age:
-------------	------

Using crayons only, finish drawing and coloring the TV (Start by drawing on top of the lines)





Kid's name:	Age:
-------------	------

Using crayons only, finish drawing and coloring the umbrella (Start by drawing on top of the lines)





Kid's name:	Age:
-------------	------

Using crayons only, finish drawing and coloring the video game controller (Start by drawing on top of the lines)



